

User Manual

PCE-IR 80 Infrared Thermometer



User manuals in various languages (français, italiano, español, português, nederlands, türk, polski, pусский, 中文) can be found by using our product search on: www.pce-instruments.com

Last change: 19 September 2019

v1.0



Contents

1	Safety notes	. 1
1.1	Delivery contents	1
2	Technical specifications	. 2
3	Device description	. 2
3.1	Display description	3
4	Distance-to-target ratio	. 3
5	Measurement	. 3
5.1	Infrared measurement	3
5.2	Contact measurement with penetration sensor	3
6	Turn off meter	. 3
7	Settings	. 4
7.1	Changing the unit	4
7.2	Max, Min, Lock mode / setting the emissivity	4
8	Battery	. 4
9	Auto Power Off	. 4
10	Warranty	. 4
11	Disposal	



1 Safety notes

Please read this manual carefully and completely before you use the device for the first time. The device may only be used by qualified personnel and repaired by PCE Instruments personnel. Damage or injuries caused by non-observance of the manual are excluded from our liability and not covered by our warranty.

- The device must only be used as described in this instruction manual. If used otherwise, this can cause dangerous situations for the user and damage to the meter.
- The instrument may only be used if the environmental conditions (temperature, relative humidity, ...) are within the ranges stated in the technical specifications. Do not expose the device to extreme temperatures, direct sunlight, extreme humidity or moisture.
- Do not expose the device to shocks or strong vibrations.
- The case should only be opened by qualified PCE Instruments personnel.
- Never use the instrument when your hands are wet.
- You must not make any technical changes to the device.
- The appliance should only be cleaned with a damp cloth. Use only pH-neutral cleaner, no abrasives or solvents.
- The device must only be used with accessories from PCE Instruments or equivalent.
- Before each use, inspect the case for visible damage. If any damage is visible, do not
 use the device.
- Do not use the instrument in explosive atmospheres.
- The measurement range as stated in the specifications must not be exceeded under any circumstances.
- Non-observance of the safety notes can cause damage to the device and injuries to the user.
- Turn off the meter when not in use.

We do not assume liability for printing errors or any other mistakes in this manual.

We expressly point to our general guarantee terms which can be found in our general terms of business.

If you have any questions please contact PCE Instruments. The contact details can be found at the end of this manual.

1.1 Delivery contents

1 x PCE-IR 80 pyrometer

1 x user manual

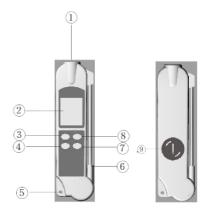


Technical specifications 2

Measurement type infrared			
Measuring range	-35 330°C / -31 626°F		
Resolution	0.1°C / 0.18°F		
Accuracy	-35 0°C / -31 32°F : ± 4°C / 7.2°F		
-	>0°C / 32°F : ± 2% of rdg. ± 2°C / 3.6°F		
Measurement type penetration sensor			
Measuring range	-20 260°C / -4 500°F		
Resolution	0.1°C / 0.18°F		
Accuracy	± 1% of rdg. ± 1.5°C / 2.7°F		
Optical resolution	4: 1		
Emissivity	Adjustable 0.1 1.0		
Response time	10 ms		
Spectral	8 14 μm		
Power supply	3.0V CR2032 battery		
Operating conditions	0 50°C / 32 122°F, max. 80% RH		
Weight	About 100 g / < 1 lb		
Dimensions	151 x 41 x 20 mm / 6 x 1.6 x 0.8 in		

3 **Device description**


- Infrared sensor 1.
- LCD 2.
- 3. SET key
- 4.
- TC key Strap holder 5.
- Penetration sensor 6.
- 7. IR key
- MODE key 8.
- Battery compartment 9.





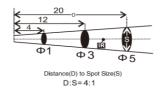
3.1 Display description

- 1. Infrared reading
- 2. TC temperature icon
- 3. Temperature reading of penetration sensor
- 4. TC Hold icon
- 5. Temperature unit
- 6. IR Hold icon
- 7. Temperature unit
- 8. Battery level indicator
- 9. Continuous IR measurement
- 10. MIN icon
- 11. MAX icon
- 12. Infrared icon



4 Distance-to-target ratio

The distance-to-target ratio of the meter is 4:1. This means that the distance is 4 times wider than the diameter of the measuring spot itself. Example: If your measuring distance is 8 m, the measuring spot will have a diameter of 2 metres.



5 Measurement

5.1 Infrared measurement

Power on the meter by pressing the TC or IR key. Press and hold the IR key to make a non-contact temperature measurement via infrared. The non-contact measurement is completed when the IR key is released. The Hold icon will appear below the temperature unit.

5.2 Contact measurement with penetration sensor

Power on the meter by pressing the TC or IR key. Short-press the TC key to make a measurement with the penetration sensor. As long as a measurement is made with the penetration sensor, no Hold icon will be displayed below the temperature unit.

Note: Making a measurement via infrared and with the contact sensor at the same time is not possible.

6 Turn off meter

To turn off the meter, press and hold the MODE key until the meter turns off.



7.1 Changing the unit

You can set the unit during a measurement by pressing the SET key. You can select °C or °F.

7.2 Max, Min, Lock mode / setting the emissivity

Enter the menu by pressing the MODE key. To select other menu items, press the MODE key again. The menu is arranged as follows:

Function	Description	
MAX	As long as "MAX" is displayed, only the highest value will be shown	
MIN	As long as "MIN" is displayed, only the lowest value will be shown	
LOCK	As long as "LOCK" is displayed, the infrared measurement is continuous	
Emissivity	Here you can set the emissivity value with the SET key	
To leave the menu, press the MODE key again.		

Important:

The menu only applies to the infrared measurement. There is no separate menu for the penetration sensor.

8 Battery

When the battery level indicator is displayed, this means that the battery voltage is no longer sufficient for further operation. Therefore, the battery must be replaced. The battery compartment can be found at the rear side of the meter.

9 Auto Power Off

The meter turns off automatically after 3 minutes. It will not turn off during a measurement.

10 Warranty

You can read our warranty terms in our General Business Terms which you can find here: https://www.pce-instruments.com/english/terms.

11 Disposal

For the disposal of batteries in the EU, the 2006/66/EC directive of the European Parliament applies. Due to the contained pollutants, batteries must not be disposed of as household waste. They must be given to collection points designed for that purpose.

In order to comply with the EU directive 2012/19/EU we take our devices back. We either re-use them or give them to a recycling company which disposes of the devices in line with law.

For countries outside the EU, batteries and devices should be disposed of in accordance with your local waste regulations.

If you have any questions, please contact PCE Instruments.







PCE Instruments contact information

Germany

PCE Deutschland GmbH Im Langel 4 D-59872 Meschede

Deutschland Tel.: +49 (0) 2903 976 99 0

Fax: +49 (0) 2903 976 99 29 info@pce-instruments.com

www.pce-instruments.com/deutsch

Germany

PCE Produktions- und Entwicklungsgesellschaft mbH Im Langel 26 D-59872 Meschede Deutschland

Tel.: +49 (0) 2903 976 99 471 Fax: +49 (0) 2903 976 99 9971 info@pce-instruments.com www.pce-instruments.com/deutsch

The Netherlands

PCE Brookhuis B.V. Institutenweg 15 7521 PH Enschede Nederland Telefoon: +31 (0)53 737 01 92 info@pcebenelux.nl

info@pcebenelux.nl www.pce-instruments.com/dutch

United States of America

PCE Americas Inc. 711 Commerce Way suite 8 Jupiter / Palm Beach 33458 FI

Tel: +1 (561) 320-9162 Fax: +1 (561) 320-9176

USA

info@pce-americas.com www.pce-instruments.com/us

France

PCE Instruments France EURL 23, rue de Strasbourg 67250 Soultz-Sous-Forets France

Téléphone: +33 (0) 972 3537 17 Numéro de fax: +33 (0) 972 3537 18

info@pce-france.fr

www.pce-instruments.com/french

United Kingdom

PCE Instruments UK Ltd Unit 11 Southpoint Business Park Ensign Way, Southampton

Hampshire

United Kingdom, SO31 4RF

Tel: +44 (0) 2380 98703 0 Fax: +44 (0) 2380 98703 9 info@pce-instruments.co.uk

www.pce-instruments.com/english

China

PCE (Beijing) Technology Co., Limited 1519 Room, 6 Building Zhong Ang Times Plaza No. 9 Mentougou Road, Tou Gou District 102300 Beijing, China Tel: +86 (10) 8893 9660 info@pce-instruments.cn www.pce-instruments.cn

Turkey

PCE Teknik Cihazları Ltd.Şti.
Halkalı Merkez Mah.
Pehlivan Sok. No.6/C
34303 Küçükçekmece - İstanbul
Türkiye
Tel: 0212 471 11 47
Faks: 0212 705 53 93
info@pce-cihazlari.com.tr
www.pce-instruments.com/turkish

Spain

PCE Ibérica S.L. Calle Mayor, 53 02500 Tobarra (Albacete)

España

Tel.: +34 967 543 548 Fax: +34 967 543 542 info@pce-iberica.es

www.pce-instruments.com/espanol

Italy

PCE Italia s.r.l. Via Pesciatina 878 / B-Interno 6 55010 Loc. Gragnano Capannori (Lucca) Italia

Telefono: +39 0583 975 114 Fax: +39 0583 974 824 info@pce-italia.it

www.pce-instruments.com/italiano

Hong Kong PCE Instruments HK Ltd.

Unit J, 21/F., COS Centre 56 Tsun Yip Street Kwun Tong Kowloon, Hong Kong Tel: +852-301-84912 jyi@pce-instruments.com www.pce-instruments.cn